

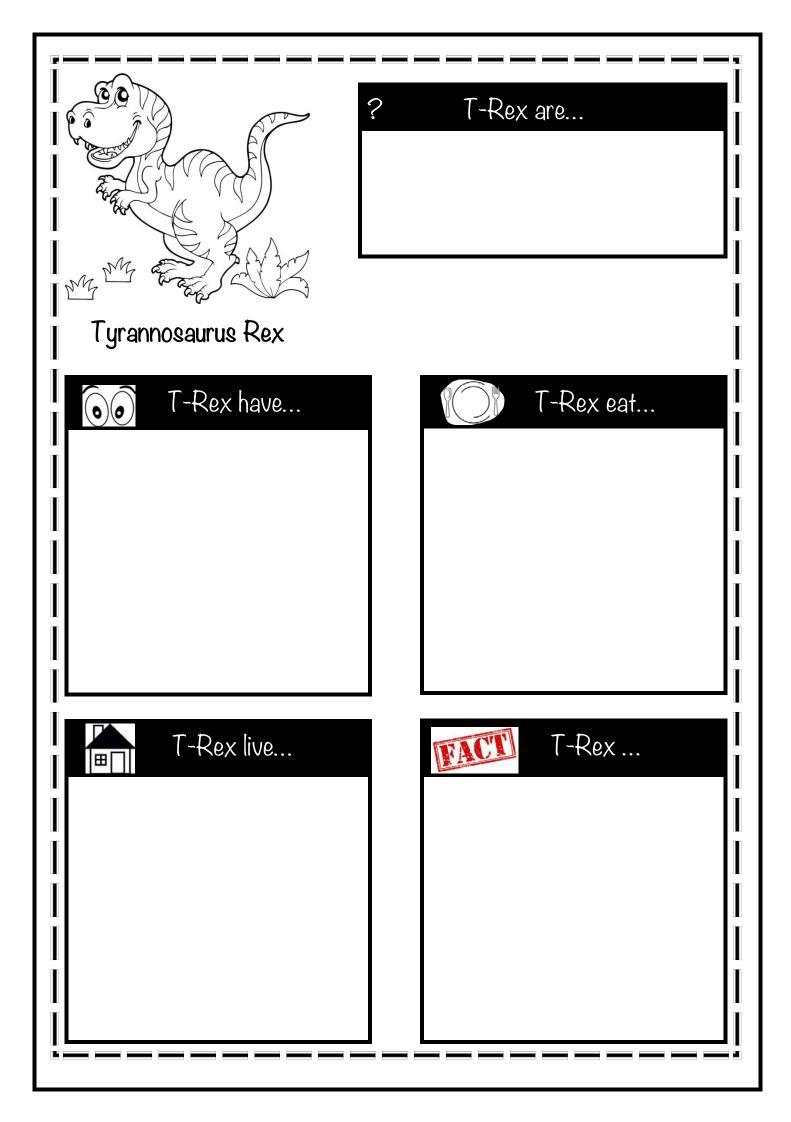
Multicat Home Learning- Term 4 -Week 1 Jame:_____ Class:_____




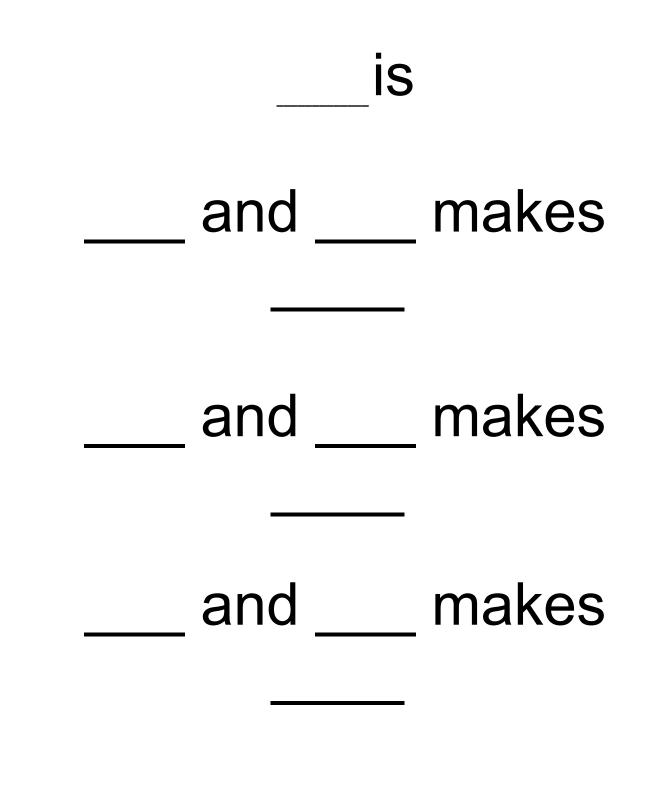
NA	me:	
1 101	1101	

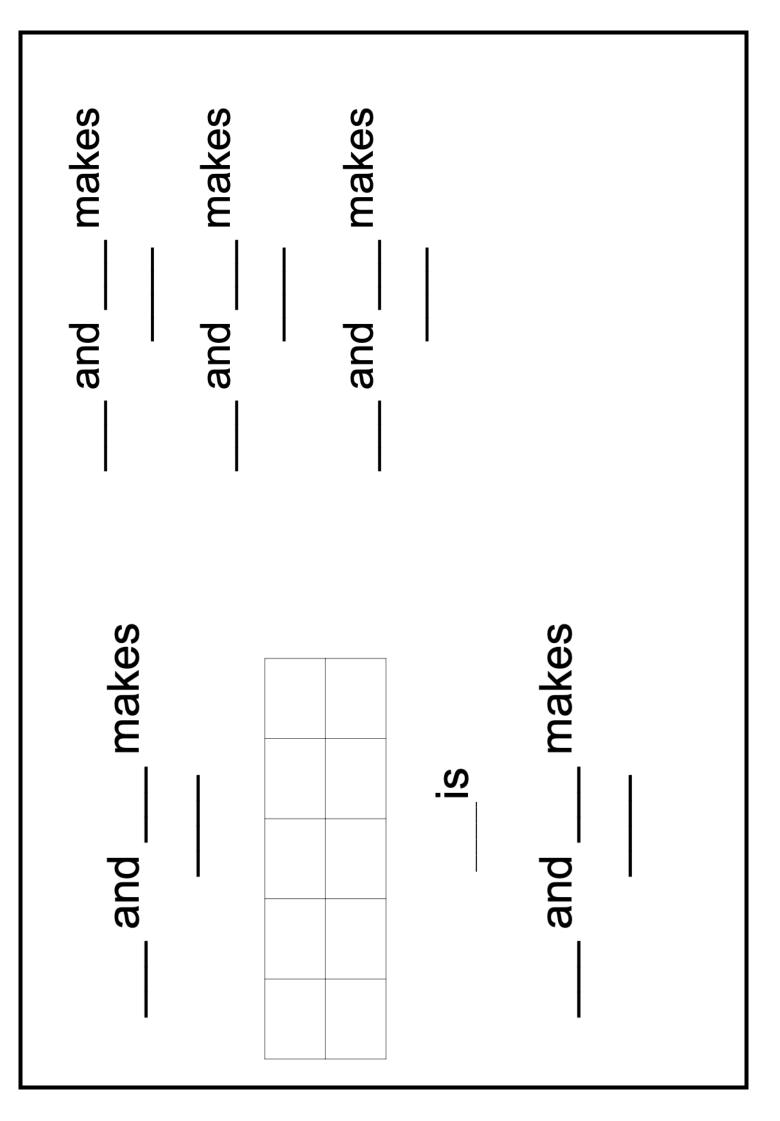
ELIEVE & ACHIEVE	Name:	Clas	,s:	BELEVE & ACHI
Sounds of the We	ek: Xx	Speaking and	listening	
Fox in a b		Directed Listeni the instructions to each step co	ng worksheet- Have a to the worksheet an	a grown up read you d see if you can listei
		Miss Watkins. Tuesday will be t to see if you can	eos posted to Class Dojo the Modelled Read, so lis find 3 tricky words. pe Word Work to go w	sten
	n/watch?v=A5QGYDhKhgL phonics page and handwri	the story. Friday will be co	, i i i i i i i i i i i i i i i i i i i	
Reading:		Sight Words:	some when	n there
Epic <u>https://www.getep</u> Mathematics	Dojo for log on information pic.com/sign_in	Wednesday M Thursday M Friday Ti	ay your words in sentence Vrite your words 3 times Vrite your words in sentence ry and use 2 words in or	in rainbow letters is and say them 5 times
Weekly Focus: Additi Tuesday	on / Data/ Time Wednesday	Complete ac Thursday	tivities on Mathseeds Friday	
Friends of Ten	Addition & Subtraction problem solving	Addition & Subtraction problem solving	Time worksheet	-
Using some beads, pegs	deo <u>https://youtu.be/rP6Bi</u> or small toys place 7 obj out how many are left u bjects.	ects under a cloth. Have	the student remove some	
Vriting Weekly Focus: I	nformation Reports	Compl	ete the attached writing	sheet for each day.
Tuesday	Wednesday	Thursday	Friday	
Information Report	Information Report	Information Report	Persuasive Writing	
Other Key Learning A				_
Tuesdau	Wednesdau	Thursday	Fridau	

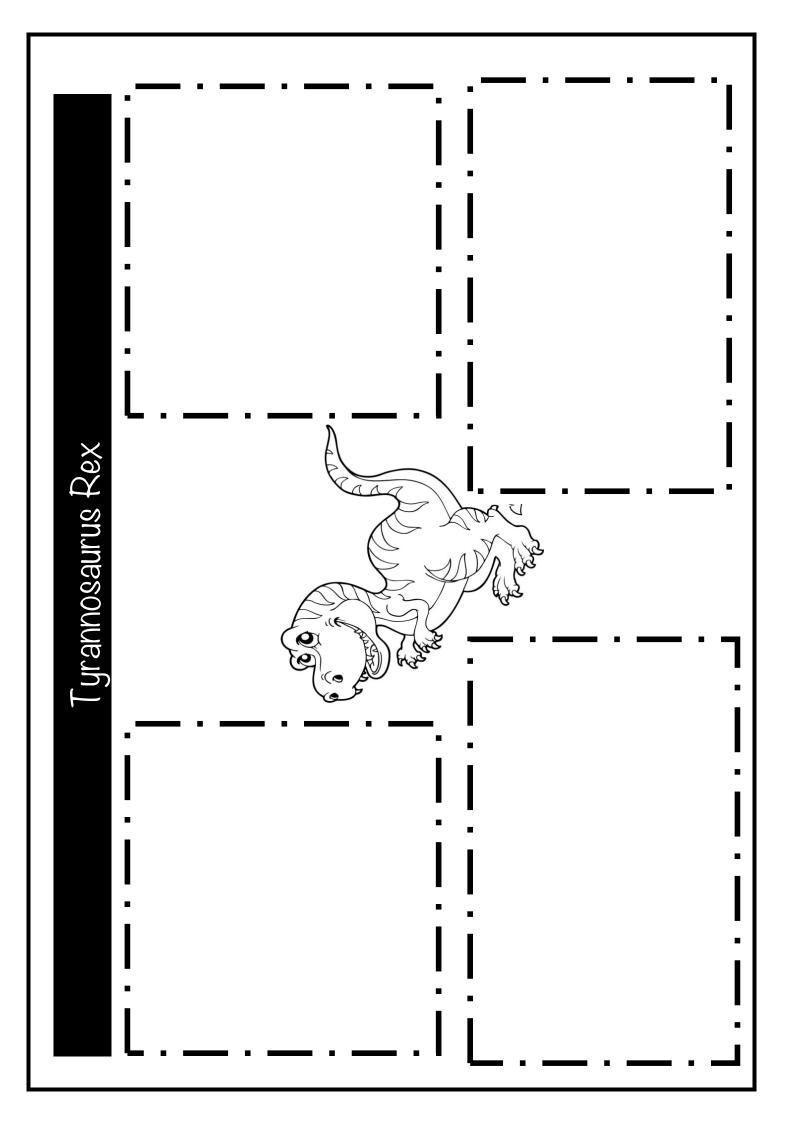
Tuesday	Wednesday	Thursday	Friday
Fine Motor Grid	PE– Dance	PDH- Wellbeing Wednesday	Dinosaur Project- Diorama











0	œ	_	15	=	17
Rachel has 4 red cars and David has 6 green cars.	How many cars do they have altogether?	DPIEACHER	There were IY ducks in the pond. 3 more ducks	joined the pond. How many ducks were there?	POPIEACHER
ъ	9	Ξ	9	œ	12
Miss Adams had 9 pencils. 5 pencils broke. How many	pencils does she have now?	TOPTEACHER	The baker made 16 cakes. She sold 8 of them. How	many cakes were left?	TOPILACHER

There are IO slices of 7 pizza. Adhi ate 3 slices.	How many slices are left? I3	e topreacher	Dan blows II balloons. 6 balloons pop! How many	balloons does he have left? 55	L Marriero
7 There a pizza. Ac	How many		q balloons	palloons	0

Tyrannosaurus Rex Information Report	NAL PARTY OF

spots 12 d 5	ving. es it II	В тор тедснек	d 9 arty. 18	d he	Dereacher Dereacher
The lady bird has 6 spots on it's left wing and 5	spots on it's right wing. How many spots does it have?		Oli invites 8 boys and 9 girls to his birthday party.	How many friends did he	
Ы	20	8	7	œ	9
Sasha has 13 coins. She collects 5 more coins. How	many coins does she have?	Contraction of the second	Mohammad has IY balls. He lost 7 halls How many	balls does he have left?	C C C C C C C C C C C C C C C C C C C

9	ß	포	ω	ਠ	7
At the park there were 8 big dogs. There were 7	small dogs. How many dogs were at the park?	TOPTEACHER	Archer collected I7 beads. He used 9 to make a	bracelet. How many beads did he have left?	COPIEACHER
0	σ	=	σ	=	<u>0</u>

A Dinosaur would make the best

pet

For:

- No one else would have a pet dinosaur, it would be a unique pet.
 - It would be fun to have a pet dinosaur. You could ride vour
 - You could ride your dinosaur to school.

Against:

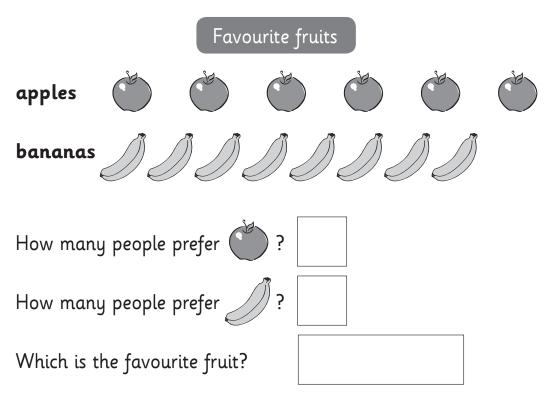
- Cleaning up giant piles of dinosaur poo would not be fun!
- It would take a lot of food to feed a dinosaur.
 - A pet dinosaur would not fit in my house.

Persua	sive Writting
Name:	
Topic/Title:	
In my opinion	
I believe this because	
As you can see	
twinkl ★	visit twinkl.com.au

Data – interpreting and analysing data

What to do:

Look at this graph.



Was it easy to tell this? Tell someone why or why not.

What to do next:

Draw the apples and bananas onto the graph below to make it easier to understand the information.

apples					
bananas					





Diorama Project and Presentation

This term the support classes will be learning about Dinosaurs for our unit of work. As part of the unit, students will be required to choose a dinosaur and create a diorama of its habitat along with a model of that Dinosaur. Students will then present their diorama to the class talking about some of the features of their diorama and share any facts they have learnt about their chosen dinosaur.

Students can use a variety of materials to create their diorama and if they require any assistance, please seek help from their classroom teacher. Students can work on their dioramas a little bit each week. They will be due in Week 7.

Examples of dioramas for inspiration:







This project is due back to class Week 7 Friday 19th November, as students will start presenting in Week 8.


The marking criterion is listed below.

Presentation of diorama: /10

Class oral presentation / 10

Suggestions of dinosaurs' students can use for their diorama:

T-Rex Triceratops Stegosaurus Spinosaurus Pachycephalosaurs Velociraptor Brachiosaurus Allosaurus Diplodocus Megalosaurus





FINE MOTOR ACTIVITIES

Spooning small items e.g. marbles, beads	Working with playdough- kneading, pushing, rolling, pulling.	Scissor practice- cutting straight, curved and zig zag lines.	Using tongs to pick up small items e.g. pom poms, buttons, dry pasta.
Threading beads onto shoe laces, pipe cleaners or spaghetti.	Pegging or clipping items to makeshift clotheslines.	Painting or tracing with water.	Lacing - into templates with holes or working with tying shoe laces.
Working with kinetic sand.	Cutting and pasting activities.	Manipulating and working with paper clips.	Creating things with rubber bands.
Using syringes with coloured water.	Placing toothpicks through small holes.	Hammer and screws or nuts and bolts activities.	Writing numbers or letters in rice, sand or salt.
Pricking holes with pins to make numbers, drawings etc.	Toilet Roll haircuts- draw faces and cut some hair.	Scrunching and gluing tissue paper and crepe paper to make artworks	Sorting small objects into empty egg cartons e.g. beads, pom poms
Picking up small objects with tweezers.	Buttoning and unbuttoning practice.	Paper tearing and creating artworks with the paper scraps.	Tracing activities- variety of dotted lines.